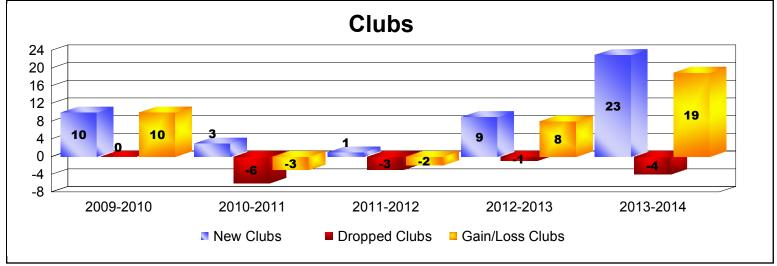
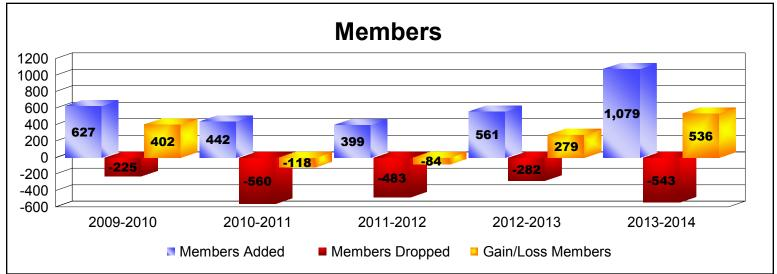
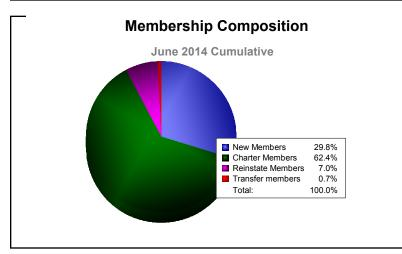
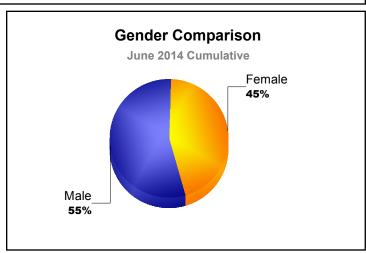
District 301D1 As of June 2014 Cumulative

Year	New Clubs	Dropped Clubs	Gain/ Loss Clubs	New Members	Charter Members	Reinstate Members	Transfer Members	Total Member Added	Total Members Dropped	Gain/ Loss Members
2009-2010	10	0	10	360	231	30	6	627	-225	402
2010-2011	3	-6	-3	289	85	66	2	442	-560	-118
2011-2012	1	-3	-2	248	20	130	1	399	-483	-84
2012-2013	9	-1	8	320	191	46	4	561	-282	279
2013-2014	23	-4	19	322	673	76	8	1079	-543	536
Average	9	-3	6	308	240	70	4	622	-419	203









MBR0065 Page 1 of 1 9/2/2014 12:30:14PM